Citizens Weather Observing Program (CWOP) Configuration for *Davis WeatherLink.com 2.0* Users

(Last updated: 29 January 2019)

These instructions assume you have already setup your weather station and Weatherlink.com account.

1.) Gather Station Location Data

- You will need your Latitude and Longitude in decimal degrees and Elevation in metres. (This info may already have been entered on weatherlink.com)
- See the How-To "Signing up for CWOP" for methods to obtain your station location data: http://www.weather.gov/media/epz/mesonet/CWOP-SignUp.pdf

2.) Get a CWOP Station ID:

With any web browser, fill out the form at: http://www.findu.com/citizenweather/cw_form.html



- Please use a valid email address (don't worry no SPAM).
- If you are a business or agency, you may wish to use its name in place of "First Name" and "Last Name." Otherwise, use whoever will be the primary contact.

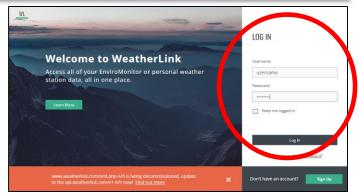
3.) Send the form, then make note of your CWOP Station ID:

Your Citizen's Weather Account Number is: FWxxxx

An email will be sent to John Doe (johndoe@anonymous.net) confirming this number.

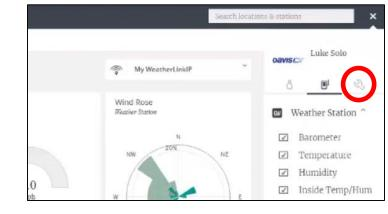
4.) Configure Weatherlink.com:

Go to http://www.weatherlink.com/ and login using your Weatherlink ID and password.



4.) Continued:

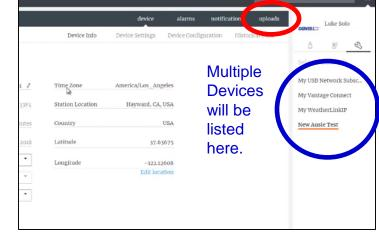
 After logging in, click on the settings (wrench) icon on the far right.



• The 'Device Info' screen will come up.

(If you have multiple devices, they'll show up in a list on the right. Make sure you select the correct device to setup.)

 Next, click "uploads" on the black bar near the upper-right.



- On the uploads page, look for the CWOP section. Click the checkbox and add your CWOP Station ID (from step 3).
 Leave the passcode blank.
- Click the 'Exit' button (not shown) when finished.



5.) Check for Data:

Note: It may take up to an hour for data to start appearing.

• You can click on the "Latest submission" link, or browse to the following web address, using your CWOP Station ID at the end:

http://www.findu.com/cgi-bin/wx.cgi?call=YOUR_CWOP_ID_HERE

 For example, if your Station ID was CW0958, you would enter: http://www.findu.com/cgi-bin/wx.cgi?call=CW0958